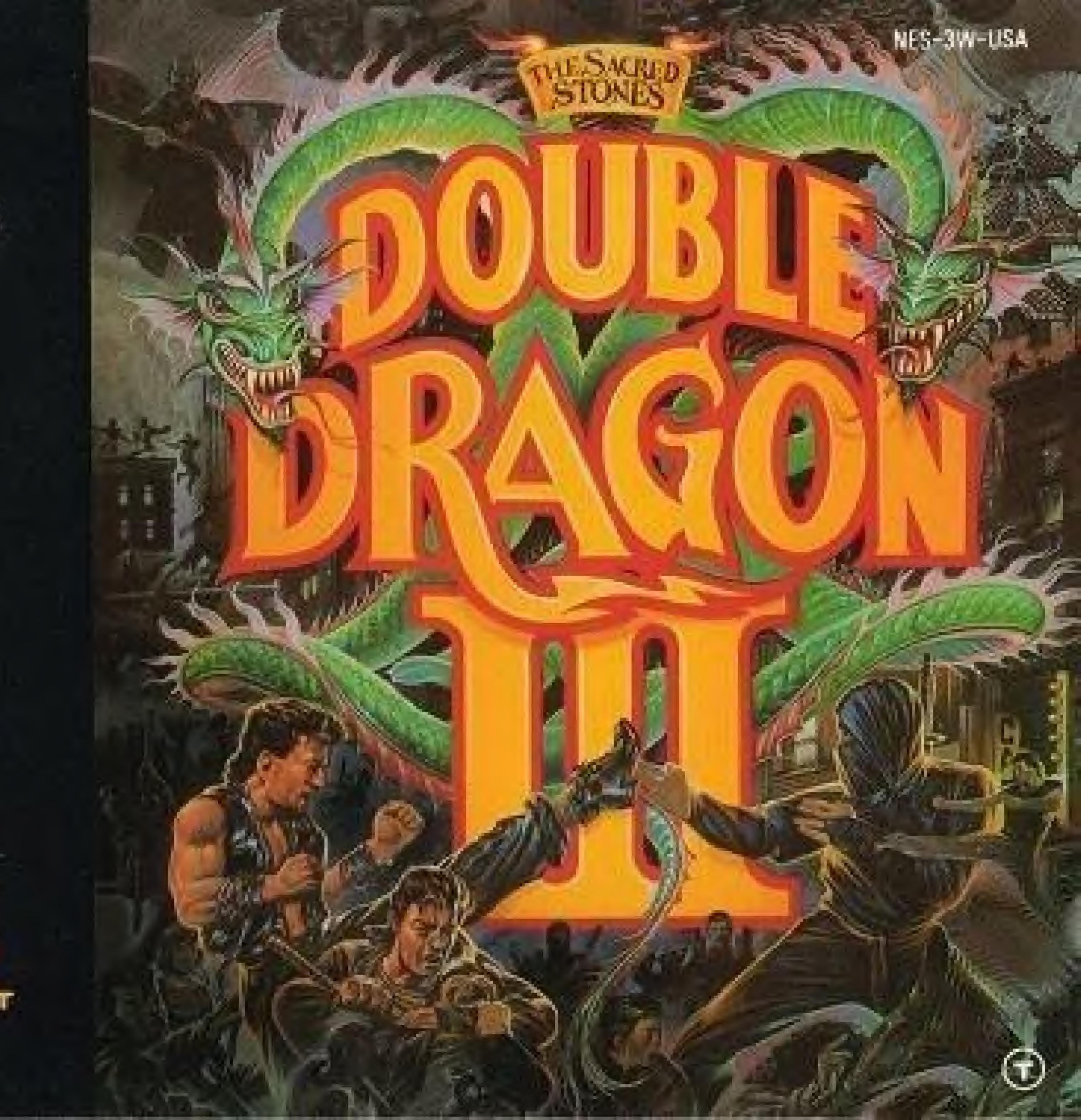


GAME PAK
INSTRUCTIONS



Licensed by Mintendofor play on the



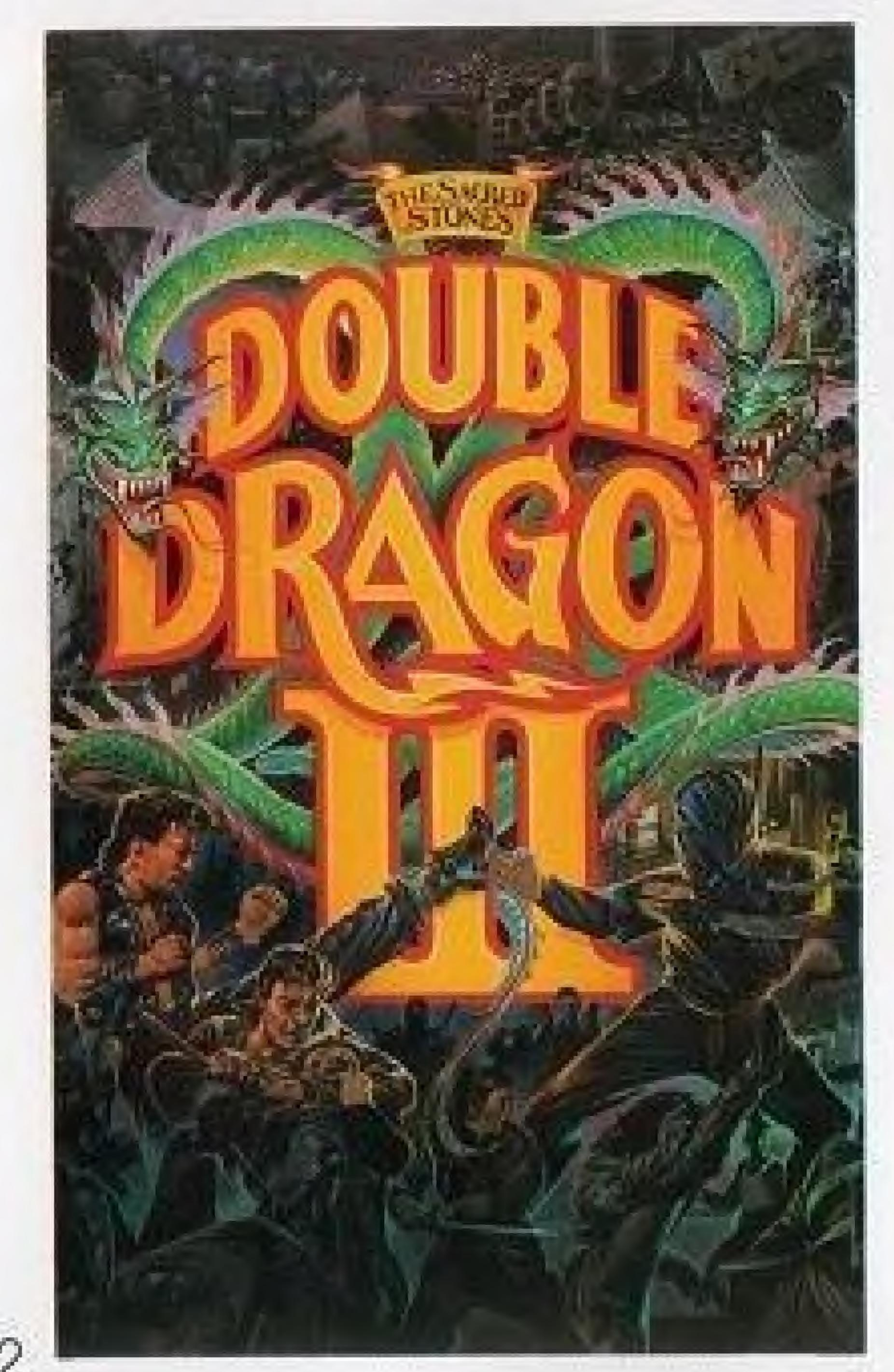




This official seal is your assurance that Nintendo® has reviewed this product and that it has met our standards for excellence in workmanship, reliability and entertainment value. Always look for this seal when buying games and accessories to ensure complete compatibility with your Nintendo Entertainment System®

Nintendo® and Nintendo Entertainment System® are trademarks of Nintendo of America Inc.

WARNING: DO NOT USE WITH FRONT OR REAR PROJECTION TV. Do not use a front or rear projection television with your Nintendo Entertainment System* ("NES") and this video game. Your projection television screen may be permanently damaged If video games with stationary scenes or patterns are played on your projection television. Similar damage may occur if you place a video game on hold or pause. If you use your projection television with this video game, neither Acciaim Entertainment, Inc. nor Nintendo of America Inc. will be liable for any damage. This situation is not caused by a defect in the NES or this game; other timed or repetitive images may cause similar damage to a projection television. Please contact your TV manufacturer for further information.





You did it. You crashed the supercomplex of the Black Shadow Warriors in Double Dragon II, penetrating the heavily guarded Mansion of Terror.



Pinnanaman medica Pinanana O opywa dawyaza Pi dawy

Double Dragon II: Defeating the Sensei of the Black Shadow Warriors was your greatest accomplishment ever!

A Dear Ago...



But your final — and most impressive — triumph was against the Supreme Black Shadow Sensei. He had the agility of a cat, the eye of a hawk and the raw strength of a superbeast. (Note the word "had"!!!).

Yet the battle wasn't over—

because your beloved Marion lay still as a mountain stone. But suddenly...the color returned to her lips.

Marion lives. And you are now a Supreme Master, with a sense of power greater than you ever imagined possible...



Double Dragon II: II's a miracle... Marion lives.

Today... DOUBLE DRAGON III: THE SACRED STONES TO

Life has returned to normal.

Your famous Double Dragon dojo is doing well. Your students are learning the ways of the ancient masters and building their strengths.

Brett, one of your top students tries to tell you what happened. But he is cut down before he has a chance...

But then it happens.

Suddenly, Marion has disappeared again.



BRETT: They're great fighters, but the one you must fear the most is...

And you know that it can't be the Black Shadow Warriors...so who is behind it this time?

THE FIVE WIISSIONS

You meet Hiruko, a soothsayer and a friend. She explains that the only way to get Marion back is to produce, as ransom, the three Sacred Stones.



Your journey will take you to the ends of the world.

Hiruko promises to lead you to them, but they are scattered from one end of the world to the other. And each is heavily guarded.

As you travel the globe, you'll fend off Ninpou masters, Ninja warriors and hordes of others. You'll use your incredible cyclone spin kick and your newest achievement, the "mid-air somer-assault."

Follow Hiruko to Marion. And discover the truth behind the Sacred Stones.

GETTING READY FOR YOUR MISSIONS

LOADING

- Make sure the power switch is OFF.
- Insert the DOUBLE DRAGONIII™ cartridge as described in your

NINTENDO ENTERTAINMENT SYSTEM® manual.

3. Turn the power switch ON.

You'll first see the Double Dragon III title screen. Press the START BUTTON to select the number of players.

SELECTING NUIMBER OF PLAYERS



DOUBLE DRAGON III gives you three player options:

1P PLAY — One player only. As Billy, you take on the guardians of the stones single-handedly.

2P PLAY A — Requires 2 players.
You (Billy) and your brother (Jimm

6

go on a quest for the stones together.

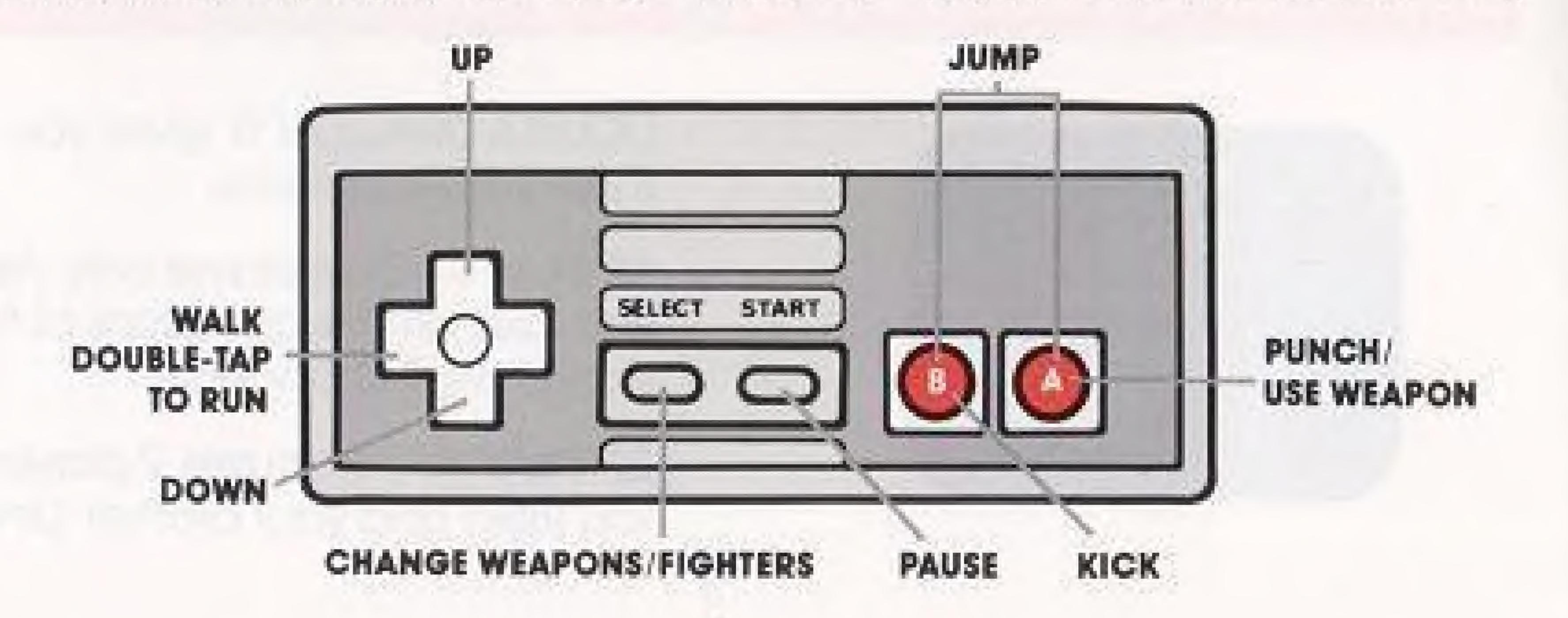
2P PLAY B — Also requires
2 players. Only this time both
players (Billy and Jimmy) can fight
each other.

TO SELECT PLAYER CHOICES -

Move the UP and DOWN CONTROL PAD ARROWS on player 1's controller until the **green arrow** is flashing next to your selection.

THE CONTROLS

The following illustration shows you your control points for Billy and Jimmy.



BASIC MODES

The following are basic moves for Billy and Jimmy. They also work for Chin and Ranzou, who join you in your mission later in the game. (see Changing Characters, page 19).

TO WALK — Press the CONTROL PAD ARROWS RIGHT, LEFT, UP OR DOWN. To move diagonally, press in-between the arrows.

TO RUN — Tap twice on either the RIGHT or LEFT CONTROLLER ARROW.

TO USE A WEAPON — Press the A BUTTON.

TO PAUSE — Press the START BUTTON.

TO RESTART — Press the START BUTTON again.

SPECIAL MOVES

FIGHTING MANEUVERS

See the enclosed charts for the specific fighting maneuvers for

Billy, Jimmy, Chin and Ranzou.
Below are listed just some of the incredible martial arts moves you can perform as Billy or Jimmy

Remember, they'll take some practice and require splitsecond timing!

CYCLONE SPIN KICK — To spin 360 degrees in mid-air with your leg extended, jump by pressing both the A&B BUTTONS simultaneously (make sure you're not moving), then immediately press the BBUTTON again.



The incredible cyclone spin kick!



The Mid-Air Somer Assault is your newest martial arts maneuver!

MID-AIR SOMER-ASSAULT --

Devastating! Use this one to do a full flip and send your opponent flying through the air. With the CONTROL PAD ARROW pressed in the direction of your opponent, press the A&BUTTONS simultaneously, then immediately press the ABUTTON again. (For a FLYING JUMP KICK, press the B BUTTON instead).

KNEE & ELBOW SPECIALTIES -

With the CONTROL PAD ARROW pressed in the direction of your opponent, deliver a series of kicks and/or punches until his head

drops. Then:

- * For an OVERHEAD ELBOW SMASH, continuously press the A BUTTON.
- * For a FACE KNEELIFT, continuously press the B BUTTON.

All the game play information appears at the bottom of the screen as follows:



FIGHTING MANEUVERS CHART

CONTROLS	BILLY & JIMMY	CHIN	RANZOU
A	Punch (or use weapon)	Upper Punch (or use weapon)	Sword Attack
В	Side Kick	High Kick	Round House Jump Kick
AB	Jump	Jump	Tumble High-Jump
AB+B	Cyclone Spin Kick	Leaping Double-Kick	Tumble High-Jump Kick
WALK + AB + A	Mid-Air Somer-Assault	Diving Head Butt	Flying Sword Attack
WALK+AB+B	Flying Jump Kick	Jump Kick	Lunging Knee Drop

Note: AB means press A and B BUTTONS simultaneously

AROUND THE WORLD

Your quest for The Sacred Stones takes you to the far corners of the world, where you'll battle against enemies with Ninja techniques so amazing that even you, a Supreme Master, will be put to the ultimate test.



MISSIONI - The U.S.A.

Home of Billy and Jimmy Lee — world-famous martial artists and teachers. They're in their renowned dojo when trouble breaks out. And they waste no time in following Hiruko's lead: to China.

MISSION II - China

Ahh...The lush forests and graceful mountains — it seems so peaceful. At first. But suddenly you're up against some of the fiercest martial artists you've ever encountered. They're strong.

They're relentless. And they're not afraid to die. They stand between you and the first stone.



MISSION III - Japan

The most fearsome Ninja fighters ever to reside in the Land of the Rising Sun await you. They're fast on their feet and quick to spot your weaknesses. Be very careful and think about every move...for if you defeat them, the second Sacred Stone is yours.

MISSION IV - Italy

Are there Sacred Stones in Italy?
No. But Hiruko has whisked you here to introduce you to some of the fiercest fighters ever to guard an ancient ruin. By defeating these world-class fighters, you'll hone your skills before the final confrontation. So when in Rome, do as the Romans do. And on this trip that means... fight!



MISSION V - Egypt

Amid the magnificent ruins of ancient Egypt, you embark on the

last leg of your mission. You know that Marion is here somewhere. But will you recognize her? Or she, you?

MEARCHIS

Each character you control has two basic weapons at their disposal.

	WEAPONI	WEAPON II (SUPPLY)
BILLY	Bare Hands	Nunchaku (5)
JIMMY	Bare Hands	Nunchaku (5)
CHIN	Bare Hands	Iron Claw (5)
RANZOU	Ninja Blade	Shuriken (20)

Each player has an unlimited supply of WEAPON I, but begins the game with a limited number of WEAPON II.

You can switch to WEAPON II any time (see below) if you have at least 1 weapon unit left. However — if you don't — then you'll automatically continue to use WEAPON I.

As the game progresses, you will

have the opportunity to acquire other weapons that your enemies leave lying around.

the SELECT BUTTON. Then press
the A BUTTON to bring up a green
arrow on the screen. Next press
the UP or DOWN ARROW to point
the green arrow to your selection.
(If all the weapons of a certain
type are used up, the green arrow
will not move to that choice).



PICKING UP WEAPONS

In addition to your two basic weapons, you can also pick up and use these weapons when the enemy drops them:

Army Knives
Broken Bottles
Sais

enemy drops a weapon, you can pick it up by moving directly over the weapon and pressing either the A or B BUTTON. Remember, once you pick it up, there will be certain martial arts maneuvers you won't be able to perform while it is in your possession.

USING "FOUND" WEAPONS

- To throw an army knife Press the A BUTTON.
- To swing a Broken Bottle or Sai
 Press the A BUTTON.



Note: When you defeat an enemy, his weapon disappears. Which

leads you to wonder...was it ever there at all?

CHANGING CHARACTERS



Once you defeat China's famous Iron Claw master, Chin Seimei, a strange thing happens...He is so impressed by your skill that he joins your cause and helps you fight your battles. The same thing happens after you defeat Yagyu Ranzou, the renowned Ninja Sensei.

When these great fighters join you, you have the option of playing as them, as well as Billy or Jimmy. Here's how:

TO CHANGE FIGHTERS — Press
the SELECT BUTTON. Then use the
RIGHT OR LEFT CONTROLLER
ARROWS to choose the character
you want to be.

- Press the A BUTTON to confirm selection.
- Press the B BUTTON to change your selection. When your choices are made and you're ready to play again, press the SELECT BUTTON.

18

ONE LIFE TO LIVE

Billy, Jimmy, Chin and Ranzou each have one life. If two characters are available (after mission 2) you will automatically switch to the second character once the first character has lost his life. If only one character is available, the game is over when your life is lost.

Each character begins with a full complement of Energy Units. As you fight and get injured, your Energy Units are depleted. When all your Energy Units are gone, you'll lose your life. As you enter each new mission of the game, your energy units will be replenished.

TRICKS OF THE DOUBLE DRAGON

- A good place to practice your martial arts maneuvers is at the dojo in Mission 1. After you defeat the last thug, and before you exit through the door, you have all the time you need to hone your skills.
- Weapon pick-ups are very valuable. Make sure you wait for the best time to use them. By using a series of kicks to defend yourself (B BUTTON), you can preserve your weapon until you need it the most.



- Make use of your new-found friends' weapons and special talents. They come in handy when searching for an enemy's weakness.
- Sometimes the best offense is a strong defense. Getting in close to your enemies without confronting them head-on might do the trick.

- Avoid enemies who are running towards you. Move out of the way or they'll run right over you.
- Things aren't always as they appear. Someone you thought was against you could turn out to be your strongest ally — and vice versa.



LEADE NO STONE UNTURNED

Your world-wide search for the Sacred Stones will prove to be your most difficult challenge ever. The fighters you'll encounter are among the most fierce in the world...and you'll battle in places you've never seen before. Use all your instincts to make the right

moves—at the right times.

But you must not wait any longer.
The Stones that lead you to your
beloved Marion are waiting. And
so is she. So go forward and seek
them out...The eyes of the world
are upon you!

ACCLAIM ENTERTAINMENT, INC. LIMITED WARRANTY

Acclaim Entertainment, Inc. (Acctaim) warrants to the original purchaser only of this Acclaim software product that the medium on which this computer program is recorded is free from defects in materials and workmarship for a period of ninety (90) days from the date of purchase. This Acclaim software program is sold "as is," without express or implied warranty of any kind, and Acclaim is not liable for any losses or damages of any kind resulting from use of this program. Acclaim agrees for a period of ninety (90) days to either repair or replace, at its option, free of charge, any Acclaim software product, postage paid with proof of date of purchase, at its Foctory Service Center. Replacement of the cartridge, free of charge to the original purchaser (except for the cost of returning the cartridge) is full extent of our liability.

This warrantly is not applicable to normal wear and tear. This warrantly shall not be applicable and shall be void it detect in the Acclaim software product has arisen through abuse, unreasonable use, mistreatment or neglect. This Warrantly is in LIEU OF ALL OTHER WARRANTIES AND NO OTHER REPRESENTATIONS OR CLAIMS OF ANY NATURE SHALL BE BINDING ON OR OBLIGATE ACCLAIM, ANY IMPLIED WARRANTIES APPLICABLE TO THIS SOFTWARE PRODUCT INCLUDING WARRANTIES OF MERCHANTABILITY AND FITNESS FOR A PARTICULAR PURPOSE, ARE LIMITED TO THE NINETY (90) DAY PERIOD DESCRIBED ABOVE IN NO EVENT WILL ACCLAIM BE LIABLE FOR ANY SPECIAL INCIDENTAL OR CONSEQUENTIAL DAMAGES RESULTING FROM POSSESSION, USE OR MALFUNCTION OF THIS ACCLAIM SOFTWARE PRODUCT.

Some states do not allow limitations as to how long an implied warranty lasts and/or exclusions or limitations of incidental or consequential damages so the above limitations and/or exclusions of liability may not apply to you. This warranty gives you specific rights, and you may also have other rights which vary from state to state.

This warranty shall not be applicable to the extent that any provision of this warranty is prohibited by any federal, state or municipal law which cannot be pre-empted.

COMPLIANCE WITH FCC REGULATIONS

This equipment generates and uses radio frequency energy and if not installed and used properly, that is, in strict accordance with the manufacturer's instructions, may cause interference to radio and television reception. It has been type tested and found to comply with the limits for a Class B computing device in accordance with the specifications in Subpart J of Part 15 of FCC Rules, which are designed to provide reasonable protection against such interference in a residential installation. However, there is no guarantee that interference will not occur in a particular installation, if this equipment does cause interference to radio or television reception, which can be determined by turning the equipment off and on, the user is encouraged to try and correct the interference by one or more of the following measures:

- Recrient the receiving antenna
- Relocate the NES with respect to the receiver
- Move the NES away from the receiver.
- Flug the NES into a different outlet so that the computer and receiver are on different circuits.

If necessary, the user should consult an experienced radio/television technician for additional suggestions. The user may find the following bookiet prepared by the Federal Communications Commission helpful. How to identify and Resolve Radio-TV Interference Problems. This bookiet is available from the U.S. Government Printing Office, Washington, DC 20402, Stock No. 004-000-00345-4.

Acclaim Holline (516) 624-9300

Distributed and marketed by Acctaim Entertainment, Inc. 71 Audrey Avenue, Oyster Bay, N.Y. 11771

101990 Technos Japan Carp. "Double Dragon III. The Sacred Stones" "is a trademark of Technos Japan Corporation. Acclaim" on Masters of the Game " are trademarks of Acclaim Entertainment, Inc. Nintendo® and Nintendo Entertainment System® are trademarks of Nintendo of America inc. Game Pak "NES-GP" 101990 Acclaim Entertainment, Inc. Made in Japan.